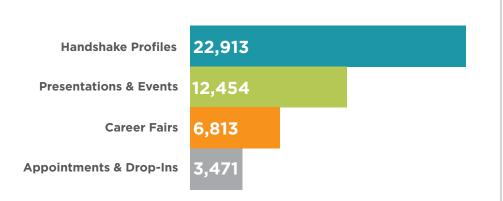
## THE CENTER FOR CAREER DEVELOPMENT & ACADEMIC EXPLORATION STUDENT ENGAGEMENT

2022-2023 Student Usage Data

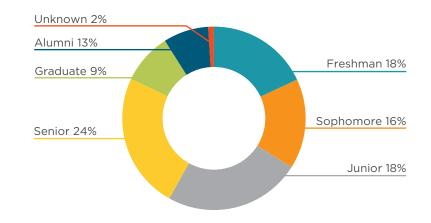
Total interactions with the CCDAE

45,651

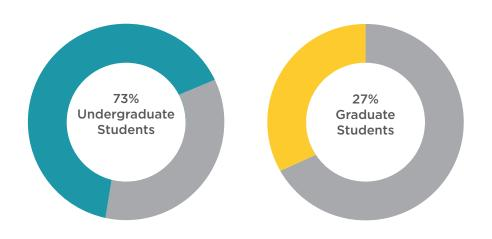


Number of unique students and alumni who interacted with the CCDAE

25,189



## Percentage of students who engaged with the CCDAE



## Percentage of undergrads using center services



ARCHITECTURE & DESIGN 55%



ARTS & SCIENCES



COMMUNICATION & INFORMATION 97%



EDUCATION, HEALTH, & HUMAN SCIENCES 63%



HASLAM COLLEGE OF BUSINESS 83%



HERBERT COLLEGE
OF AGRICULTURE
69%



NURSING 48%



SOCIAL WORK



TICKLE COLLEGE
OF ENGINEERING
69%